

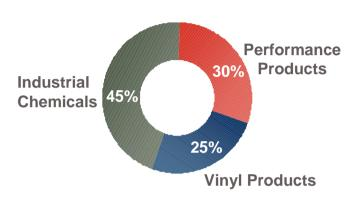
Arkema, a company under transformation

June 2008

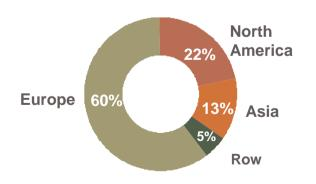
Arkema overview

- Sales*: **€5,675 m**
- EBITDA*: **€518 m** EBITDA margin*: 9.1%
- Net income (group share)*: €122 m
- Net debt*: €459 m
- Capital employed*: €3,263 m
- R&D expenses: around 3% of sales
- Recurring capex: **around €300m**
- **15,194** employees*





2007 Sales by geographic region





Three business segments

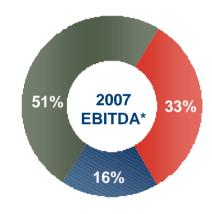


Industrial Chemicals

- Intermediates for a large number of industrial sectors
- World leading positions

6 BUs incl. "Acrylic Specialty Polymers" (Coatex)








Performance Products

- Innovative chemical solutions
- Among world leaders in niche markets
- 3 business units



- A well integrated PVC producer
- # 3 in Europe in PVC
- 4 business units





Well diversified end-markets

15-20%*

chemical industry**,



5-10%*

coating & adhesives, electronics, automotive, packaging, general industry



<5%*

energy, paper, environment,
health - hygiene & beauty,
animal nutrition & agrochemicals,
sport & leisure,
infrastructure & sign posting





2005-2010

A rapid and radical transformation




Implementing a winning long term strategy

Large cost reduction

Market-driven innovation

Accelerating business development in Asia



Portfolio management to speed up transformation



Large cost reduction

- **€500m cost savings target by 2010**
 - Net EBITDA impact of +€200m
- Cumulative cost savings of €230m over two years
- Headcount evolution:
 - 19,167 employees end 2004 to 15,194 employees end of 2007
- Decrease of G&A expenses
 - New headquarters
 - Streamlined support functions

Target of cumulative fixed cost savings by 2010 vs 2005 in €m

Fixed cost savings	€500m
Inflation on fixed costs	€(200)m
Volume loss from restructuring	€(100)m
Net EBITDA impact	+€200m



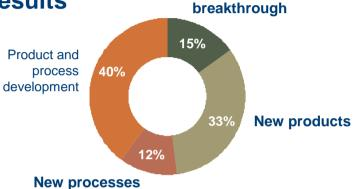


Market-driven innovation



2007: R&D projects are already bearing results

- R&D expenses around 3% of sales
- Several success stories
 - PMMA Capstock
 - Transparent technical polymers
 - High temperature polyamides
 - Specialty molecular sieves (medical and petrochemical)
 - Sulfur derivatives (refinery and animal nutrition)
 - New generation of fluorogases



Long term









19% of 2007 Performance Products sales generated by products < 5 years old



Committed to sustainable development

Developing innovative materials for the future

- Materials for renewable energy technology
- Nanostructured materials
- Raw materials from renewable resources

Process intensification

Producing more with less energy



Mini channels reactor



Bioresourced bitumen additive



Photovoltaic panels



Flat-glass coating



Polyamides from renewable resources



Lighter sunroof



Accelerating business development in Asia



F125 and blends with Daikin (Changshu)



Hydrogen Peroxyde

stabilizers (Beijing)

Portfolio management to speed up transformation



- Shut-down loss-making units (€120m impact on revenue)
- €380m of revenue sold

Higher share of specialties



- New products from R&D
- Bolt-on acquisitions

Reinforced integration

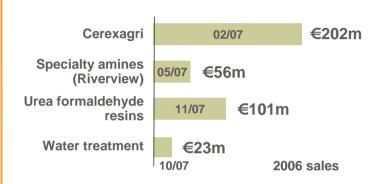


- Securing key raw materials
- Strategic partnerships
- Downstream acquisitions

Reshaping portfolio

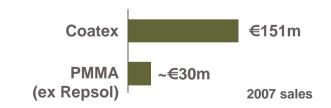


€380m of revenue divested





€180m of revenue acquired





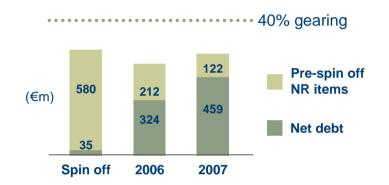
Acquisitions of €400 to 500m of revenue in the next 3 years



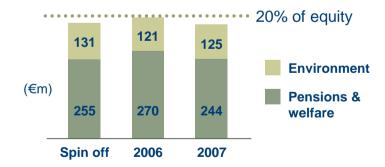
Strong balance sheet: a real competitive advantage

- €1.1 bn credit line at 32.5 bp until 2012
- Strong conversion of EBITDA into cash
- Liabilities well covered by provisions and warranties from Total
- Further potential from balance sheet
 - non recognized deferred tax assets:
 ~€350m end 2007
 - reduction of working capital





Small level of recurring liabilities



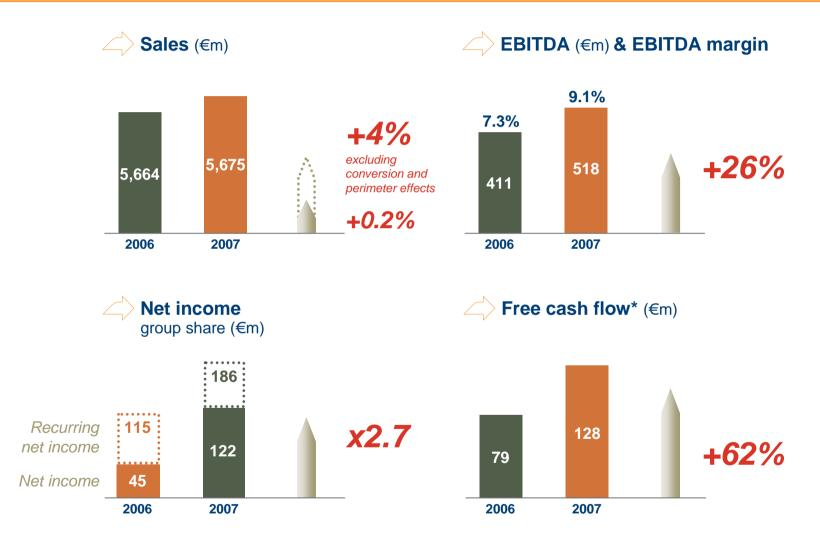


2007

Full year results

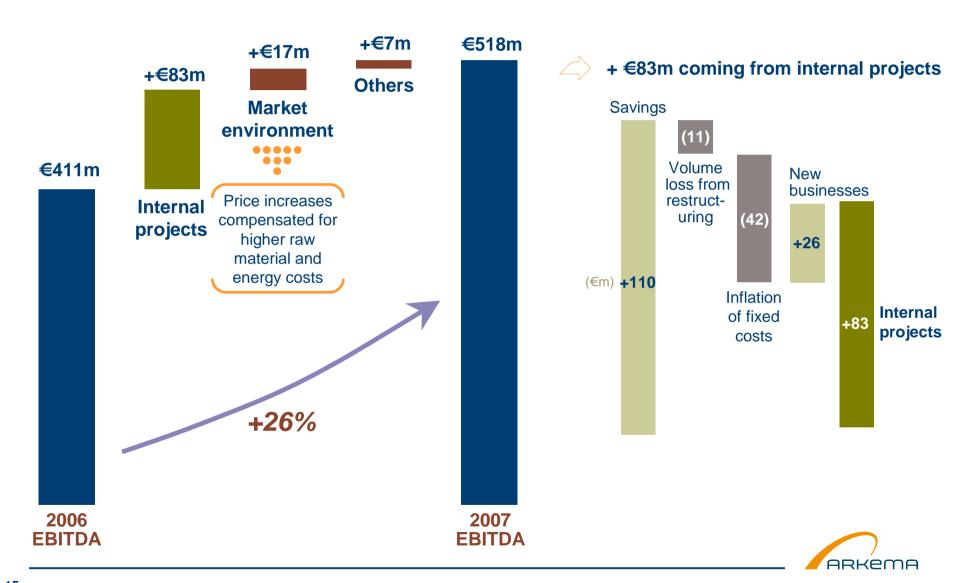


Results significantly above guidance





Major contribution from internal projects



Vinyl Products: good demand & cost savings

2007 performance

(€ m)	2005	2006	2007	Δ*
Sales	1,387	1,379	1,418	+2.8%
EBITDA	20	38	90	x2.4
EBITDA margin	1.4%	2.8%	6.3%	-
Recurring operating income	8	21	65	x3.1

- Good demand for PVC in Europe
 - Price increases compensated for higher energy and raw material costs
- Benefits from restructuring initiatives
- Large maintenance turnaround in Fos (Fr)
- Strong performance of QVC**

EBITDA growth: 40% internal projects, 60% external factors

2007 initiatives

- Implementation of chlorochemical consolidation plan
 - €44m capex in 2007
 - +€30m EBITDA impact since 2005
- 3 new restructuring plans downstream
 - -104 positions
 - full impact in 2009
- Transfer of teams based in Paris near production sites
- Focus on higher added-value products

Main projects





Industrial Chemicals: strong resistance of results

2007 performance

_(€ <i>m</i>)	2005	2006	2007	Δ*
Sales	2,406	2,494	2,529	+1.4%
EBITDA	316	267	289	+8%
EBITDA margin	13.1%	10.7%	11.4%	-
Recurring operating income	204	160	178	+11%

- Contrasted environment
 - Good demand in MMA, H₂O₂
 - Low acrylic margins & pressure on HFC-134a prices
 - Impact of €/\$ exchange rate
- Savings from European plans
 - PMMA, Thiochemicals, Fluorochemicals
- Benefits from growth projects
 - Successful start-ups (Calvert-City, Carling, Becancour...)



2007 initiatives

- Key partnerships in Asia
 - fluorochemicals with Daikin
- 3 new restructuring plans
 - -302 positions
- Downstream acquisitions
 - acrylic polymers, PMMA

Successful transformation of fluorochemicals







New generation of products (HFC-32) Calvert-City



Asia: JV with Daikin on new generation of fluorochemical gases



Performance Products: double-digit EBITDA margin

2007 performance

<i>(</i> € <i>m</i>)	2005*	2006	2007	Δ**
Sales	1,907	1,784	1,723	(3.4)%
EBITDA	109	156	184	+18%
EBITDA margin	5.7%	8.7%	10.7%	-
Recurring operating income	19	71	97	+37%

- Significant contribution from restructuring in **Functional Additives and Technical Polymers**
- 19% of sales from new products (< 5 years)
- Negative impact of €/\$ exchange rate
- Price increase in Functional Additives to offset increase in the price of tin
- Impact from divestments on revenue



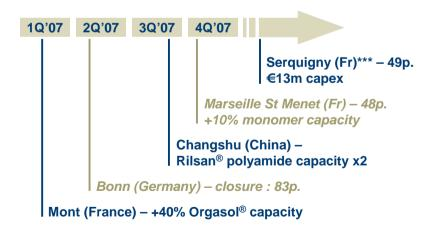
2007 initiatives

- 5 new restructuring plans launched in Functional Additives and Polyamides
 - -263 positions
- R&D emphasis on renewable materials



- Sale of non-core businesses (Cerexagri, urea formaldehyde resins)
 - €300m of revenue

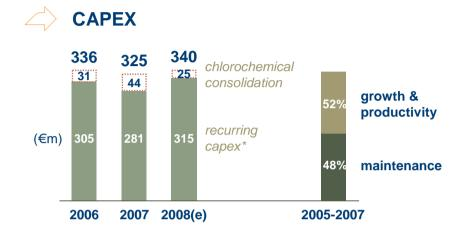
Strengthening the polyamide business



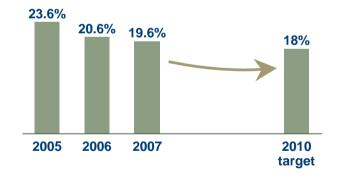


Strong and structural improvement of cashflow

In €m	2006	2007
EBITDA	411	518
CAPEX (recurring*)	(305)	(281)
Tax & financial result	(31)	(93)
ΔWC	16	47
Others	4	10
Recurring cash flow	95	201
Non recurring items	(16)	(73)
Cash flow	79	128
Non recurring pre-spin off items	(359)	(87)
Impact from M&A	-	(135)
Net cash flow	(280)	(94)



Working capital as % of sales







2008

: Target confirmed



Keeping a strong focus on internal improvement

- A more challenging environment
- Target built with a strong level of internal projects



ı ı	EBITDA	Projects with an impact in 2008		
Productivity	+€42m	Chlorochemicals, Loison, Chantonnay, Dorlyl, Vlissingen, Feuchy, Pierre-Bénite, Lacq, Carling, Marseille, Serquigny		
Growth	+€23m	Molecular Sieves (Inowroclaw), HFC-32 (Calvert-City), H ₂ O ₂ (Shanghai)		
Portfolio	+€15m	Divestments: UF resins, water treatment, amines Acquisition: Coatex, Repsol PMMA business		







10% EBITDA margin in 2008



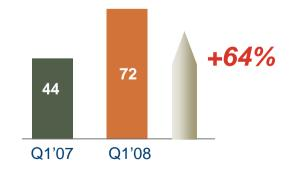
Excellent set of results in Q1'08

	Q1'07	Q1'08	Variation
Sales	1,488	1,492	+0.3%
EBITDA margin	134 9.0%	159 <i>10.7%</i>	+19%
Operating income (recurring)	80	100	+25%
Non recurring items	(27)	5	
Adjusted net income	52	67	
Net income (group share)	44	72	+64%
Net debt (end of year)	459	576	



Q1'08 highlights

- An excellent set of results which demonstrates clearly our ability to resist in a more challenging environment
- EBITDA margin of Industrial Chemicals & Performance Products > 13.5%
- Benefits from a quick and in-depth transformation
- Confirm our 10% EBITDA margin target for 2008
 - Net income group share (€m)



• EBITDA (€m) & EBITDA margin



- New initiatives since January 1st 2008
 - Productivity improvement
 - → 2 new shared services centers for HR & accounting
 - - → H₂O₂ capacity in Leuna x2
 - ∠ M&A
 - **→** Acquisition: PMMA (ex Repsol)

ARKEMA

→ Disposal: SAP business

Confirm 2008 target

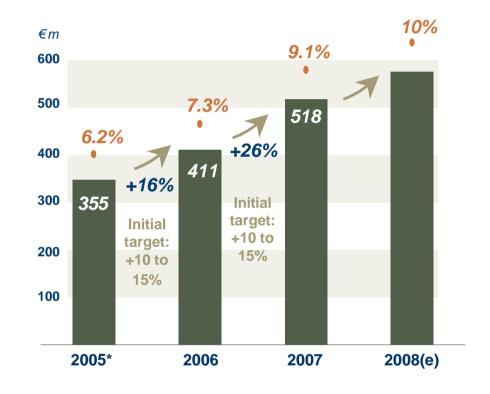
A more challenging environment

- High raw material and energy costs
- Unfavorable euro/US dollar exchange rate
- Remaining pressure on Vinyl Products margins as C₂ price continue to increase

In-depth transformation continues

- Implementation of self-help initiatives in line with expectations
- New initiatives to be taken to adapt to the evolution of environment
- Industrial Chemicals and Performance Products will support EBITDA growth

→ +€80m EBITDA in 2008 from self-help initiatives





Confidence for 2008 10% EBITDA margin target



Towards 2010

Growth platforms implemented



On track to reach 2010 targets

12% EBITDA margin

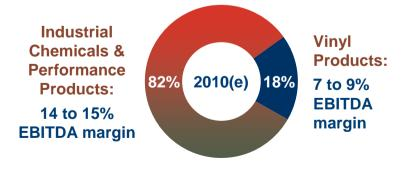
Working capital at 18% of sales



- Vinyl Products at 18% of sales
- 4 to 5% volume growth for Industrial Chemicals and Performance Products









Building a major chemical player

2007: successful milestones delivered

- Excellent set of results
- 20 new projects launched to prepare the future
- First dividend proposed

Confirming sound and ambitious targets

- 10% EBITDA margin in 2008
- 12% EBITDA margin in 2010

Phase by phase transformation for the long term

- Cost structure improvement
- Development in Asia
- Quality of R&D portfolio

- Change of culture
- Strong balance sheet maintained





Disclaimer

The information disclosed in this document may contain forward-looking statements with respect to the financial condition, results of operations, business and strategy of Arkema. Such statements are based on management's current views and assumptions that could ultimately prove inaccurate and are subject to risk factors such as, among others, changes in raw materials prices, currency fluctuations, implementation pace of cost-reduction projects and changes in general economic and business conditions.

Arkema does not assume any liability to update such forward-looking statements whether as a result of any new information or any unexpected event or otherwise. Further information on factors which could affect Arkema's financial results is provided in the documents filed with the French Autorité des Marchés Financiers.

Financial information related to 2005 are extracted from pro forma financial statements presented in the 2006 prospectus for the listing of Arkema shares. Financial information for 2006 and 2007 are extracted from the consolidated financial statements of Arkema. Quarterly financial information are not audited.

The business segment information is presented in accordance with Arkema's internal reporting system used by the management.

A global chemical player, Arkema consists of 3 coherent and related business segments: Vinyl Products, Industrial Chemicals, and Performance Products. Present in over 40 countries with 15,200 employees, Arkema achieves sales of 5.7 billion euros. With its 6 research centers in France, the United States and Japan, and internationally recognized brands, Arkema holds leadership positions in its principal markets

